

TCFH – a safe, affordable reagent for ester and difficult amide synthesis

Since its original description¹ chloro-N,N,N',N'-tetramethylformamidinium hexafluorophosphate (TCFH) has been used as a precursor for the preparation of N-[(1H-benzotriazol-1-yl)- (dimethylamino)methylene]-N methylmethanaminium hexafluorophosphate N-oxide (HBTU)². It has also been used to synthesize fluoro-N,N,N',N'-tetramethylformamidinium hexafluorophosphate (TFFH) which is an efficient reagent for the synthesis of acid fluoride and their use in peptide synthesis.³ In fact, TFFH and related formamidinium compounds have been recently deemed as coupling reagents suitable for greener peptide synthesis (DOI: 10.1021/acs.joc.8b03001) and these compounds have also been rendered as "most preferred" from process safety standpoint (DOI: 10.1021/acs.oprd.8b00193). Further, TCFH is used to synthesize 1-[bis(dimethylamino)methylen]-5-chlorobenzotriazolium 3-oxide hexafluorophosphate (HCTU)⁴, and for the preparation of O-[(ethoxycarbonyl)cyanomethylenamino]-N,N,N',N'-tetramethyluronium hexafluorophosphate (HOTU)⁵ (Figure 1).

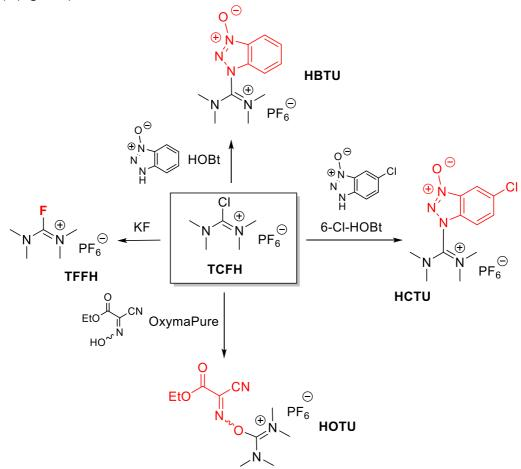


Figure 1: TCFH as an intermediate of other coupling reagents

8 Sapir Pinhas St., Nes Ziona 7403631 Israel

Tel: +972 8 9466040 Fax: +972 8 9466402 www.luxembourg-bio.com



TCFH is unique in the sense that it is able to convert carboxylic acids into acid chlorides which are considered potent acylating reagents. At the same time, in the presence of reagents such as OxymaPure, HOAt, HOBt, 6-Cl-HOBt or HOSu⁶, TCFH easily gives the corresponding active esters. Thus, TCFH can be used to provide a wide range of reactivities which can be applied to a broad number of different synthetic applications.

As an activated ester forming reagent its coupling potential had been recognized in the acylation of a quinolinol carboxylamide, either alone, or in combination with 1-hydroxy-7-azabenzotriazole (HOAt)⁷ (Figure 2).

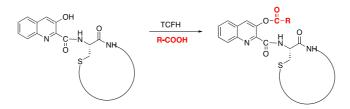


Figure 2. Formation of a quinolinol ester

TCFH activation was found effective in the *in situ* formation of acid chlorides to acylate the mono-2- (trimethylsilyl)ethoxycarbonyl (Teoc) protected piperazic acid derivative⁸ (Figure 3).

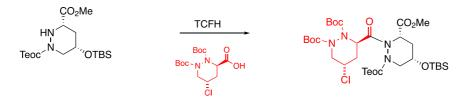


Figure 3. Acylation of a hindered acyl hydrazide

Beutner and coworkers at Bristol-Myers Squiib⁹ demonstrated that highly reactive N-acyl imidazoliums can be formed under mild, neutral conditions.

In comparative studies they showed that the acylation efficiency of the complex generated from α -methyl phenylacetic acid, TCFH and N-methyl imidazole (NMI) outperformed HATU, TFFH in the acylation of a 4-amino-benzonitrile, Figure 4.

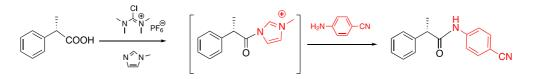


Figure 4. TCFH-NMI combination for aromatic amine acylation

Under optimized conditions, the epimerization of the α -methyl phenylacetic acid was below 1%, whereas with the normally effective bromo-tripyrrolidinophosphonium hexafluorophosphate (PyBrOP)¹⁰ 9% epimerization was observed. In this study, TCFH-NMI has been also shown to

8 Sapir Pinhas St., Nes Ziona 7403631 Israel

Tel: +972 8 9466040 Fax: +972 8 9466402 www.luxembourg-bio.com



constitute a highly efficient coupling reagent for the amide bond formations involving extremely hindered peptide couplings, such as those involving aminoisobutyric acid (Aib) residues.

TCFH had been the only reagent in the acylation of 6-amino-2-cyanobenzothiazole¹¹ capable of providing a near quantitative yield (Figure 5). The sophisticated onium salt reagents like COMU and HATU yielded only traces of the targeted product, whereas the structural analog TFFH provided more than 50% conversion.

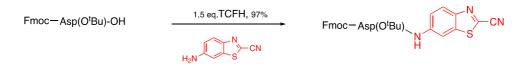


Figure 5. Aromatic amine acylation with Fmoc-amino acid derivative

Luxembourg Bio Technologies has made this coupling agent available for industrial production.

TCFH as a reagent has several advantages beside being economical:

- Due to is high coupling potency, it might be used in reactions previously only accomplished using carbodiimide-mediated couplings, extending in this manner its application for the formation of esters, diacyl amides and acylation of non-reactive amines
- It is solid, reasonably stable compound, when stored around 0°C
- Using the widely available coupling additives⁶ the chemist can find optimal reagent ratio to balance between the product yield and the side reactions including epimerization.

In summary, the industrial availability of the highly reactive TCFH allows: esterification and amide formation in high yield, and via the use of optional additives, allows for fine-tuning of reaction conditions to achieve optimum results thus providing unprecedented synthetic flexibility for the preparative chemist.

References

- 1. Dourtoglou, V.; Gross, B.; Lambropoulou, V.; Zioudrou, C., O-Benzotriazolyl-N,N,N',N'tetramethyluronium Hexafluorophosphate as Coupling Reagent for the Synthesis of Peptides of Biological Interest. *Synthesis* **1984**, *1984* (07), 572-574.
- 2. Dourtoglou, V.; Ziegler, J.-C.; Gross, B., L'hexafluorophosphate de O-benzotriazolyl-N,Ntetramethyluronium: Un reactif de couplage peptidique nouveau et efficace. *Tetrahedron Letters* **1978**, *19* (15), 1269-1272.
- 3. Carpino, L. A.; El-Faham, A., Tetramethylfluoroformamidinium Hexafluorophosphate: A Rapid-Acting Peptide Coupling Reagent for Solution and Solid Phase Peptide Synthesis. *Journal of the American Chemical Society* **1995**, *117* (19), 5401-5402.
- 4. Oleg Marder, Youval Shvo, and Fernando Albericio. HCTU and TCTU. New Coupling Reagents: Development and Industrial Aspects. *Chemistry Today* **20** (7/8), 37-41 (2002).

8 Sapir Pinhas St., Nes Ziona 7403631 Israel



- 5. El-Faham, A.; Funosas, R. S.; Prohens, R.; Albericio, F., COMU: A Safer and More Effective Replacement for Benzotriazole-Based Uronium Coupling Reagents. *Chemistry – A European Journal* **2009**, *15* (37), 9404-9416.
- 6. El-Faham, A.; Albericio, F., Peptide Coupling Reagents, More than a Letter Soup. *Chemical Reviews* **2011**, *111* (11), 6557-6602.
- Tulla-Puche, J.; Torres, Á.; Calvo, P.; Royo, M.; Albericio, F., N,N,N',N' Tetramethylchloroformamidinium Hexafluorophosphate (TCFH), a Powerful Coupling
 Reagent for Bioconjugation. *Bioconjugate Chemistry* 2008, 19 (10), 1968-1971.
- 8. Phillip Kennedy, J.; Lindsley, C. W., Progress towards the synthesis of piperazimycin A: synthesis of the non-proteogenic amino acids and elaboration into dipeptides. *Tetrahedron Letters* **2010**, *51* (18), 2493-2496.
- Beutner, G. L.; Young, I. S.; Davies, M. L.; Hickey, M. R.; Park, H.; Stevens, J. M.; Ye, Q., TCFH– NMI: Direct Access to N-Acyl Imidazoliums for Challenging Amide Bond Formations. *Organic Letters* 2018, 20 (14), 4218-4222.
- 10. Coste, J.; Frerot, E.; Jouin, P., Coupling N-Methylated Amino Acids Using PyBroP and PyCloP Halogenophosphonium Salts: Mechanism and Fields of Application. *The Journal of Organic Chemistry* **1994**, *59* (9), 2437-2446.
- 11. Kovács, A. K.; Hegyes, P.; Szebeni, G. J.; Nagy, L. I.; Puskás, L. G.; Tóth, G. K., Synthesis of N-peptide-6-amino-D-luciferin Conjugates. *Frontiers in Chemistry* **2018**, *6*, 120.